## **LOAD TEST REPORT**

DATE: 7/24/2014

TEST FROM: VIRGINIA

Query URL: http://reviewsignal.lightningbasehosted.com/

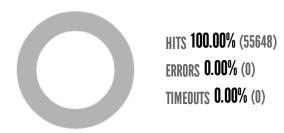
**Started at:** Thu Jul 24 2014, 12:41:11 -04:00 **Finished at:** Thu Jul 24 2014, 12:41:11 -04:00

## **ANALYSIS**

This rush generated **55,648** successful hits in **60 seconds** and we transferred **599.21 MB** of data in and out of your app. The average hit rate of **927/second** translates to about **80,133,120** hits/day.

The average response time was 58 ms.

RESPONSE TIMES	TEST CONFIGURATION	OTHER STATS
FASTEST: <b>58</b> ms	REGION: VIRGINIA	AVG. HITS: <b>927</b> /sec
SLOWEST: <b>60</b> ms	DURATION: <b>60</b> seconds	DATA TRANSFERED:
AVERAGE: 58 ms	LOAD: <b>1-2000</b> users	<b>599.21</b> мв

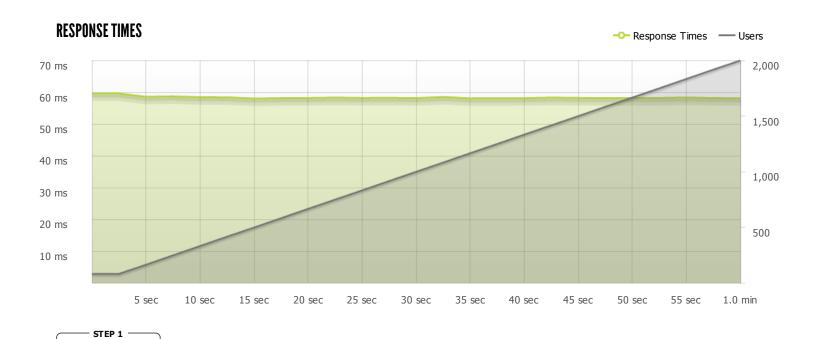


## HITS

This rush generated **55,648** successful hits. The number of hits includes all the responses listed below. For example, if you only want **HTTP 200 OK** responses to count as Hits, then you can specify **--status 200** in your rush.

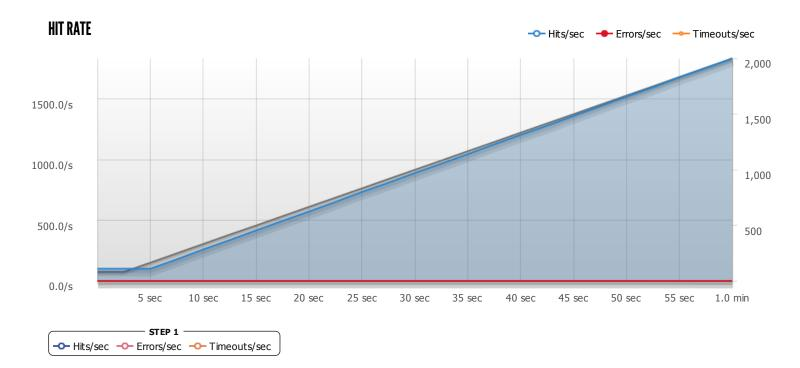
CODE	TYPE	DESCRIPTION	AMOUNT
200	HTTP	ОК	55648





The max response time was: **59 ms @ 81 users** 

---Response Times



The max hit rate was: 1,835 hits per second

Powered by www.blitz.io

