Load Test Report

Date: 5/27/2015

Test from : virginia

Query URL: reviewsignal3.kinsta.com

Started at: Wed May 27 2015, 04:00:04 -04:00

Finished at: Wed May 27 2015, 04:01:04 -04:00

Test link: https://www.blitz.io/to#/play/input/virginia:67573881efd0185ee644dbad7a6f67fc

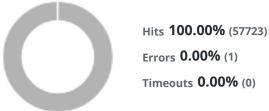
Analysis

This rush generated **57,723** successful hits in **60 seconds** and we transferred **929.89 MB** of data in and out of your app. The average hit rate of **962/second** translates to about **83,121,120** hits/day.

The average response time was 20 ms.

You've got bigger problems, though: **0.00%** of the users during this **rush** experienced timeouts or errors!

Response Times	Test Configuration	Other Stats
Fastest: 20 ms	Region: virginia	Avg. Hits: 962 /sec
Slowest: 21 ms	Duration: 60 seconds	Transfered: 7.99MB
Average: 20 ms	Load: 1-2000 users	Received: 921.90MB



Hits

This rush generated **57,723** successful hits. The number of hits includes all the responses listed below. For example, if you only want **HTTP 200 OK** responses to count as Hits, then you can specify **--status 200** in your rush.

Code	Туре	Description	Amount	HITS	нттр 200 ок 100% (57723)
200	HTTP	ОК	57723		

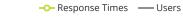
Errors

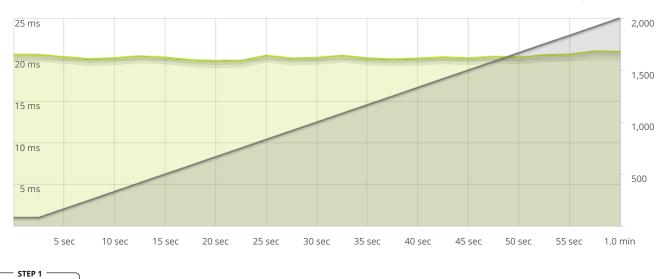
The first error happened at **60 seconds** into the test when the number of concurrent users was at **2000**. Errors are usually caused by resource exhaustion issues, like running out of file descriptors or the connection pool size being too small (for SQL databases).

Code	Туре	Description	Amount	
23	TCP	Connection timeout	1	

Connection time... 100% (1)

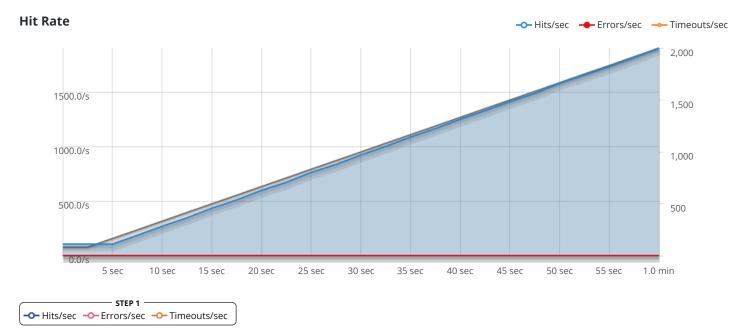
Response Times





-O-Response Times

The max response time was: 21 ms @ 1916 users



The max hit rate was: 1,904 hits per second

Powered by <u>www.blitz.io</u>

C→BLITZ