## **Load Test Report**

Date: 5/27/2015

Test from: virginia

**Query URL:** http://reviewsignal.trypl.com/ **Started at:** Wed May 27 2015, 10:59:16 -04:00 **Finished at:** Wed May 27 2015, 11:00:16 -04:00

Test link: https://www.blitz.io/to#/play/input/virginia:67573881efd0185ee644dbad7a6c885d

## **Analysis**

This rush generated **58,626** successful hits in **60 seconds** and we transferred **608.92 MB** of data in and out of your app. The average hit rate of **977/second** translates to about **84,421,440** hits/day.

The average response time was **5 ms**.

Response Times	Test Configuration	Other Stats
Fastest: <b>4</b> ms	Region: <b>virginia</b>	Avg. Hits: <b>977</b> /sec
Slowest: <b>6</b> ms	Duration: <b>60</b> seconds	Transfered: <b>8.00</b> MB
Average: <b>5</b> ms	Load: <b>1-2000</b> users	Received: <b>600.92</b> MB



Hits 100.00% (58626) Errors 0.00% (0) Timeouts 0.00% (0)


## Hits

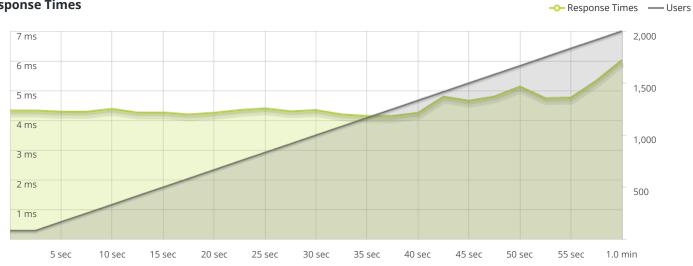
This rush generated **58,626** successful hits. The number of hits includes all the responses listed below. For example, if you only want **HTTP 200 OK** responses to count as Hits, then you can specify **--status 200** in your rush.

Code	Туре	Description	Amount
200	HTTP	OK	58626



HTTP 200 OK 100% (58626)

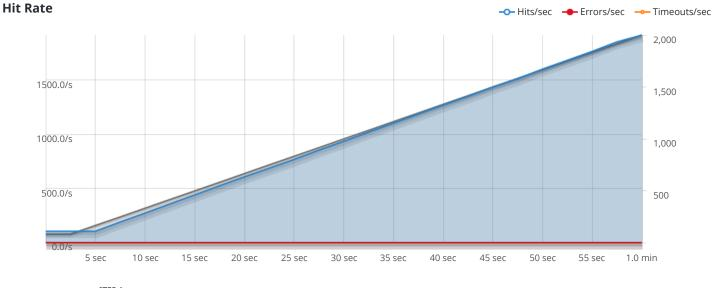




STEP 1 -O-Response Times

The max response time was: 6 ms @ 2000 users





STEP 1 → Hits/sec → Errors/sec → Timeouts/sec

The max hit rate was: 1,915 hits per second

Powered by www.blitz.io

