Load Test Report

Date: 7/8/2016

Test from : virginia

 Query URL: http://2016biz.onpressidium.com/

 Started at: Fri Jul 8 2016, 07:09:33 -04:00

 Finished at: Fri Jul 8 2016, 07:10:33 -04:00

Test link: https://www.blitz.io/to#/play

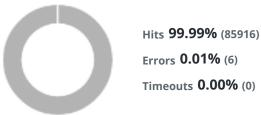
Analysis

This rush generated **85,916** successful hits in **60 seconds** and we transferred **1.41 GB** of data in and out of your app. The average hit rate of **1,432/second** translates to about **123,719,040** hits/day.

The average response time was 27 ms.

You've got bigger problems, though: **0.01%** of the users during this **rush** experienced timeouts or errors!

| Response Times | Test Configuration | Other Stats |
|-----------------------|-----------------------------|------------------------------|
| Fastest: 25 ms | Region: virginia | Avg. Hits: 1,432 /sec |
| Slowest: 31 ms | Duration: 60 seconds | Transfered: 11.89 MB |
| Average: 27 ms | Load: 1-3000 users | Received: 1,436.58 MB |



Hits

This rush generated **85,916** successful hits. The number of hits includes all the responses listed below. For example, if you only want **HTTP 200 OK** responses to count as Hits, then you can specify **--status 200** in your rush.

| Code | Туре | Description | Amount | HITS НТТР 200 ОК 100% (85916) |
|------|------|-------------|--------|--------------------------------------|
| 200 | HTTP | ОК | 85916 | |

Errors

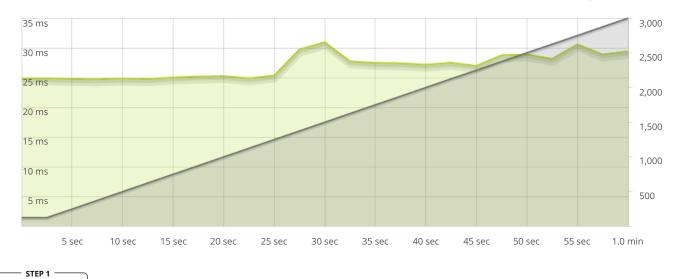
The first error happened at **5 seconds** into the test when the number of concurrent users was at **245**. Errors are usually caused by resource exhaustion issues, like running out of file descriptors or the connection pool size being too small (for SQL databases).

| Code | Туре | Description | Amount | |
|------|------|--------------------|--------|--|
| 23 | TCP | Connection timeout | 6 | |



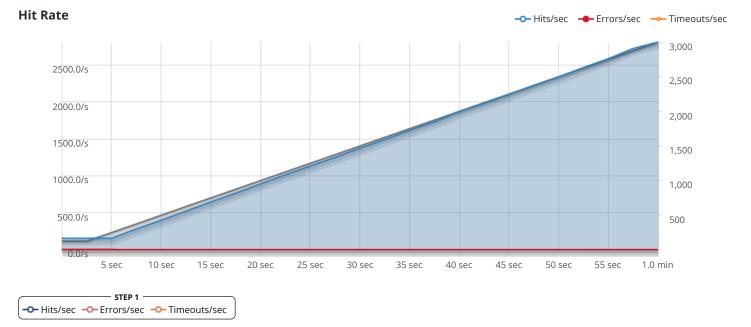
Connection timeo... 100% (6)

Response Times



-O-Response Times

The max response time was: 30 ms @ 1497 users



The max hit rate was: 2,810 hits per second

Powered by <u>www.blitz.io</u>

C→BLITZ